

Serving the Midlands, South West and Wales

Strategic Investment Options for Growth of Demand and Distributed Generation in the East Midlands

7th December 2016

Agenda

12.30 Arrival, registration and buffet lunch

13.30 Welcome and introductions

Nigel Turvey, Network Strategy & Innovation Manager, Western Power Distribution

14.00 Scenarios for the growth of distributed generation

Hazel Williams, Head Analyst, Regen

Joel Venn, Senior Analyst, Regen

14.45 Project panel Q&A

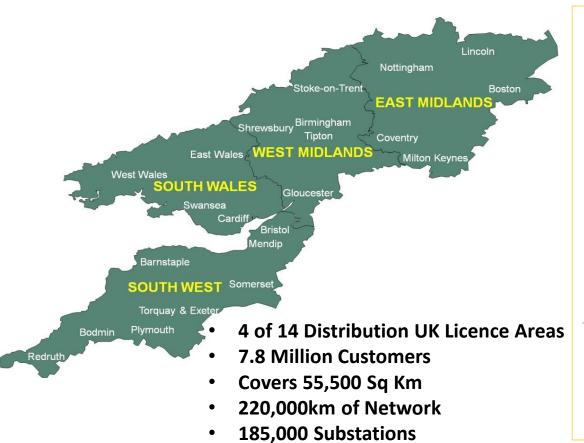
15.15 Refreshment break

15.30 Roundtable discussion and feedback

16.30 Next steps, chairs remarks and close



WPD – Our Area







Drivers of the need for this project

- Significant and rapid growth in distributed generation leading to long delays and high costs for further connections
- Uncertainty in future path of both the growth in DG and demand usage
- Potential growth of new domestic, industrial and commercial demand in East Midlands
- Ofgem consultation on 'quicker and more efficient connections' raises questions on the role of strategic reinforcement funded by the wider customer base
- Need to understand whether there are 'no/low regret' investment options
- Given the last IPCC report and the Paris Agreement on Climate change it's partly a question of when rather than if there will be further growth in renewable DG and changes in customers usage of electricity



Significant uncertainty of future growth in renewable DG and electricity demand

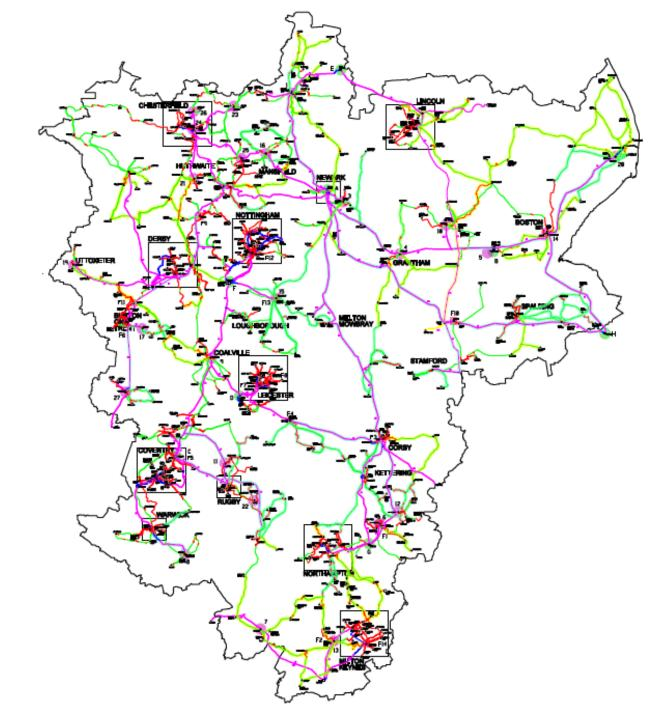
- Significant uncertainty in the UK growth of renewable generation
- Extracts from Amber Rudd's speech on a new direction for UK energy policy:
-'Our most important task is providing a compelling example to the rest of the world of how to cut carbon while controlling costs.'.....
- 'We need to get the right balance between supporting new technologies and being tough on subsidies to keep bills as low as possible.'.....
-'We need to work towards a market where success is driven by your ability to compete in a market. Not by your ability to lobby Government.'.....
-'Only when different technologies face their full costs can we achieve a more competitive market.'.....
- Whilst Government has been reorganised since this speech, the UK has signed up to the Paris Agreement on climate change



Current WPD East Midlands DG Data

	Connected	Accepted	Offered	Total
Generator type	[MVA]	[MVA]	[MVA]	[MVA]
Photovoltaic	1,147.0	1,099.4	33.5	2,279.9
Wind	562.3	234.0	2.2	798.6
Landfill Gas, Sewage Gas, Biogas and Waste Incineration	211.8	85.2	61.9	358.9
СНР	129.2	33.5	18.1	180.7
Biomass and Energy Crops	66.2	146.5	0.0	212.7
Hydro, Tidal and Wave Power	1.4	0.3	0.0	1.7
Storage	0.0	292.8	311.2	604.0
All Other Generation	946.4	972.2	1,017.1	2,935.7
Total	3,064.4	2,863.8	1,444.1	7,372.3





Current WPD Network **Constraints in East Midlands**

POTENTIAL GRID CONSTRAINTS	CIRCUITS WITH IDENTIFIED CONSTRAINTS:-		
A : STAYTHORPE			
B : BICKER FEN	VOLTAGE CONSTRAINT		
C : COVENTRY	THERMAL OVERLOAD		
D I ENDERBY			
E : WEST BURTON			
F : RATCLIFFE	FAULT LEVEL LIMITATION		
G : GRENDON	F1 : WELLINGBOROUGH		
H : WALPOLE	F2 : STONY STRATFORD		
	F3 : CORBY		
REVERSE POWER FLOW	F4 :KIBWORTH		
1 : CHECKERHOUSE 2 : LINCOLN	F5 COVENTRY		
	F6 BURTON SOUTH		
3 : HAWTON	F7 : LEICESTER 132kV		
4 : GRANTHAM	F8 : LEICESTER EAST 33kV		
5 BICKER FEN	F9 : HEANOR		
6 : WELLINGBOROUGH	F10 : BOURNE BSP		
7 BRACKLEY	F11 ; BURTON BSP		
8 : HARBURY	F12 : NOTTINGHAM 33kV		
9 : COALVILLE	F13 : WILLOUGHBY 33kV		
10 : SLEAFORD	F14 : BLETCHLEY BSP		
11 : PAILTON			
12 : IRTHLINGBOROUGH	KEY		
13 : STONY STRATFORD	POWER STATION		
14 : BOSTON	N.G.C. GRID SUPPLY POINT		
15 : WILLOUGHBY	132kV/86kV OR 33kV SUBSTATION		
16 = CLIPSTONE	O 132kW11kV OR 25kV SUBSTATION ▲ 65kV SUBSTATION		
17 : GRESLEY	△ 33KV SUBSTATION		
19 : UTTOXETER	O SSKV SWITCHING STATION		
20 : SKEGNESS	 esky switching substation 132ky switching station 		
21 # ALFRETON	△ 25kV TRACKSIDE SUBSTATION (BR)		
22 : CRICK	132KV OVERHEAD LINE 132KV UNDERGROUND CABLE		
23 : WHITWELL	66KV OVERHEAD LINE		
24 : CHESTERFIELD	esky underground cable 33ky overhead line		
25 : MANSFIELD	35KV UNDERGROUND CABLE OTHER NETWORK OPERATORS' CIRCUITS		
26: STAVELEY	25kV CIRCUITS		
27 : TAMWORTH BSP			



Current National Grid constraints affecting the East Midlands

The latest National Grid responses to Statement of Works request include the following:

- Generators need to have reactive capability between 0.95 leading power factor and 0.95 lagging power factor at Rated MW Output to maintain voltage control on the National Grid
- Requirement for emergency disconnection arrangements
- Reverse power flow constraints at Bicker Fen and Staythorpe GSPs (may be able to manage through ANM scheme)
- Fault level constraints on switchgear at Grendon GSP



Aim of Study

- Assessing the potential growth in DG by type, general location and year against potential demand changes
- Identifying thermal, voltage and fault level constraints that result
- Assessing options for reinforcement
- Providing recommendations for 'low regret' investment and identifying the cost and timescale of these
- Use this to understand the economic potential for demand side response and/or generation constraint to avoid reinforcement
- Whilst not part of this project the scenarios will also be used to develop a Distribution Operability Framework to help identify issues in addition to capacity that will need to be addressed e.g. harmonics, system protection performance etc.

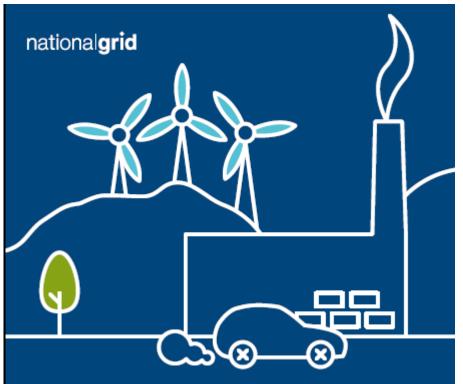


Approach

- Background Energy Scenarios (decision to use the 4 developed by National Grid to assess GB)
- Resulting Generation and Demand Scenarios for East Midlands
- Identification of potential solutions (including those on National Grid)
- Estimation of capacity provided by those solutions
- Cost/timescales of those solutions
- Potential for demand or generation response given the cost of network solutions



National Grid – Future Energy Scenarios



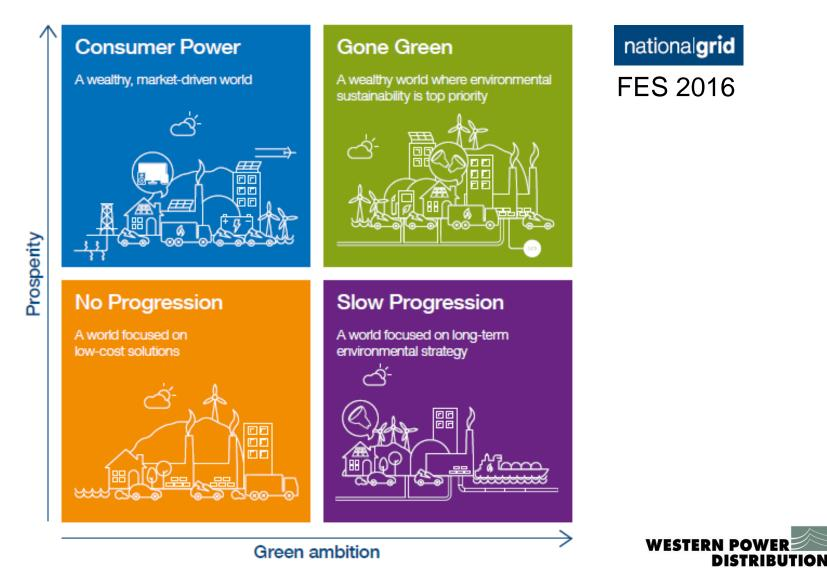
- Annual Publication
 FES 2016
- Considers GB Wide Future

Energy Landscape

- Four future scenarios
- From now to 2040
- Electricity Demand & Generation
- Gas Demand and Supply



National Grid – Future Energy Scenarios



Serving the Midlands, South West and Wales

Timetable for Strategic Study

- Stakeholder workshop to get stakeholder input to approach and scenarios to be considered – December 2016
- Complete development of detailed demand and generation scenarios – January 2017
- Undertake network studies and identify solutions with costs Spring 2017
- Sensitivity work i.e. how much 'headroom' do the potential solutions give – Spring 2017
- Assess potential for demand response/generation constraint Late Spring 2017
- Complete report Late Spring 2017
- Dissemination event or webinar July 2017



The Transition from Distribution Network Operator to Distribution System Operator



Drivers of need to change how we operate the network

- Support mechanisms for renewables have resulted in a significant growth in distributed generation connections
- Reinforcement in anticipation of need for network capacity strongly discouraged by regulatory mechanism due to risk of stranded assets
- Low load factors for many renewables would result in uneconomic networks for passive operation
- Both D and T networks either have or are reaching thermal and voltage limits in many areas
- Both load shape and demand/generation growth and timing uncertain due to:
 - EVs speed of adoption?, use of rapid charging? and pattern of charging?
 - Growth in behind the meter generation

15

- Storage currently uneconomic for most applications but price dropping rapidly
- Renewables further costs reductions expected making projects viable without subsidy

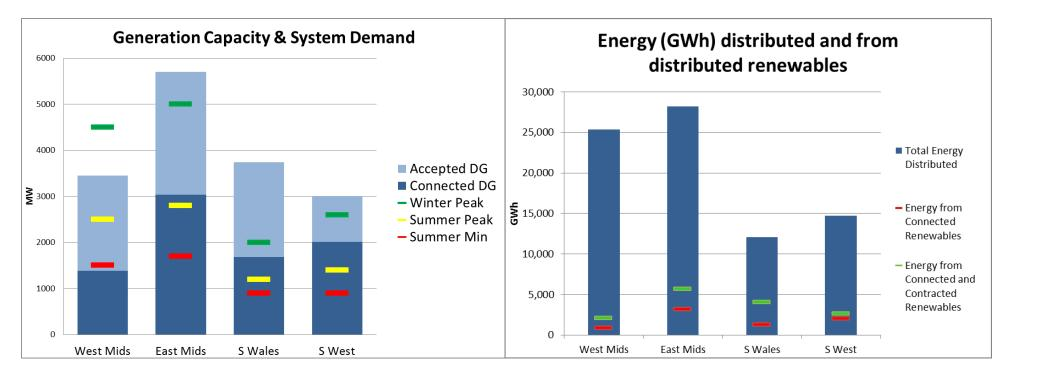


Distribution System Operator

- Generation is becoming more distributed and variable, and new ways for consumers to monitor and manage energy are being introduced
- To make the most of the opportunities offered by these changes, and to deliver against our carbon commitments, while providing reliable and secure supply at minimum cost, we need to encourage customers to consume and produce electricity more flexibly
- Flexibility can offer alternative solutions which avoid or defer the need for reinforcement and support cheaper and timelier connections
- DNOs engaging with consumers to procure flexibility and having a greater involvement in local balancing will become Distribution System Operators (DSO)



Growth in and Current DG and Demand data





Some longer term issues

- Outstanding question of whether our role as a Distribution System Operator (DSO) is management of system constraints (including where economic transmission constraints) or whether there is a longer term role of energy balancing
- Currently the System Operator (NGET) contracts with distribution connected demand and generation for services without notification to distributor – is this sustainable within an ANM zone or under a DSO model?
- Peer-to-peer trading currently often results in development of private networks. Process and commercial arrangements need to be developed to enable this across distribution networks



Other issues to address

- In addition to the thermal and voltage issues on the distribution network there are also issues at the transmission level from:
 - changes in reactive power absorption
 - reverse power capability at interface substations between T and D
 - T system boundary limit being reached and
 - concern that voltage stability limit is being reached in the S West
- Increased whole system issues emerging including voltage control, frequency containment, reverse power management, changes in fault levels
- We are working with the System Operator (NGET) on the options for planning and operation of the combined T and D networks in the S West using long term scenarios
- Methodology needed to determine when constraint is the right overall economic solution or where reinforcement of the network is justified



What could a DSO do?

- Whatever form it takes, it will require more data, increased network visibility, greater control functionality and the ability to better forecast energy volumes
- New role is likely to include:
 - managing, contracting and dispatching power and energy flows
 - brokering ancillary services
 - Network balancing (local power and demand balancing)
- Relationship with the System Operator:
 - coordinate operations
 - provide services
- A platform will be needed for energy suppliers, communities and other market participants to have visibility of network congestion in order to facilitate optimal DG and DSR solutions
- Active involvement in reconfiguration of the system will also be needed



Some of our projects developing flexibility

- Active Network Management roll out underway across network underway
- Entire DSR services
- Car connect (marketed as Electric Nation) includes whether demand control services can avoid/defer reinforcement
- SYNC includes demand 'turn up' services
- Solar Storage storage alongside solar installation
- Sunshine Tariff offset generation with local demand
- FREEDOM Electric/Gas hybrid heating systems (with WWU)
- Industrial & Commercial Storage understanding benefits of storage in and around I & C premises
- LV connect and manage ANM at LV to facilitate rapid connection of Low Carbon Technologies
- Network Equilibrium voltage and power flow management



Questions?

